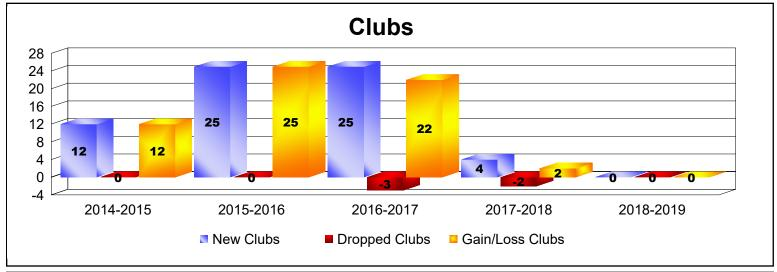
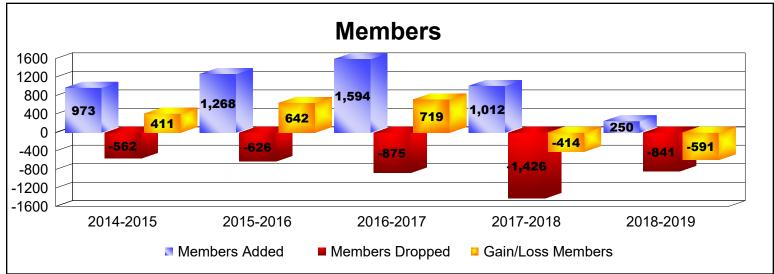
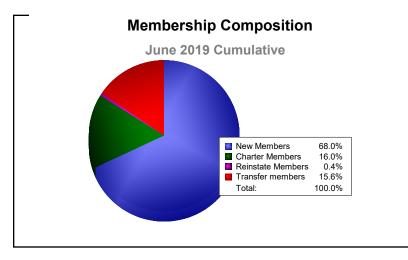
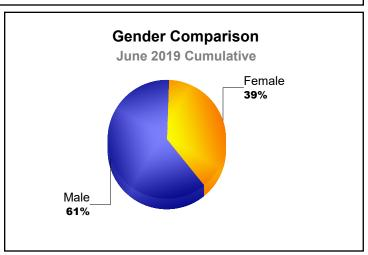
District 389 As of June 2019 Cumulative

Year	New Clubs	Dropped Clubs	Gain/ Loss Clubs	New Members	Charter Members	Reinstate Members	Transfer Members	Total Member Added	Total Members Dropped	Gain/ Loss Members
2014-2015	12	0	12	513	445	1	14	973	-562	411
2015-2016	25	0	25	428	824	8	8	1268	-626	642
2016-2017	25	-3	22	789	777	11	17	1594	-875	719
2017-2018	4	-2	2	687	246	23	56	1012	-1426	-414
2018-2019	0	0	0	170	40	1	39	250	-841	-591
Average	13	-1	12	517	466	9	27	1019	-866	153





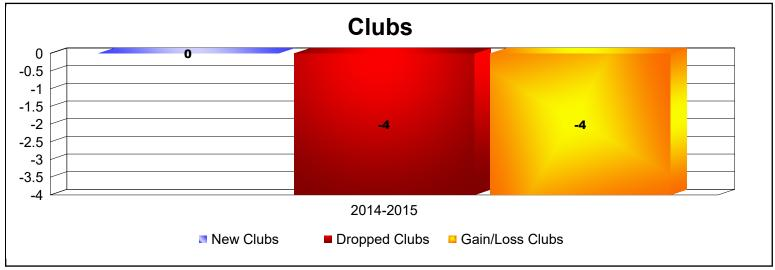


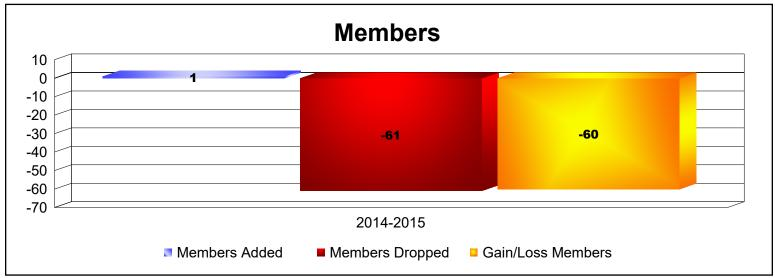


MBR0065 Page 1 of 2 10/23/2019 1:29:20PM


District 389 As of June 2019 Cumulative

Year	Clubs	Dropped Clubs	Gain/ Loss Clubs	New Members	Charter Members	Reinstate Members	Transfer Members	Total Member Added	Total Members Dropped	Gain/ Loss Members
2014-2015	0	-4	-4	0	1	0	0	1	-61	-60
Average	0	-4	-4	0	1	0	0	1	-61	-60









MBR0065 Page 2 of 2 10/23/2019 1:29:20PM